Resistors



Precision Thin Film Chip Resistors

PFC Special Series

- Standard 60/40 Sn/Pb and Pb-free (RoHS compliant) terminations available
- Available in 0402, 0603, 0805 and 1206
- Tested for COTS applications
- Absolute TCR to ±10ppm/°C
- MIL screening available
- Superior anti-sulfuration characteristics



All Pb-free parts comply with EU Directive 2011/65/EU amended by (EU) 2015/863 (RoHS3)

The TaNFilm ® PFC chip resistor series provides the high precision and ultra stable performance of our Tantalum Nitride resistive film system in 0402, 0603, 0805 and 1206 sizes. The unique characteristics of the passivated Tantalum Nitride film ensure long term life stability and reliability in most environments. Qualified for resistance to sulfur bearing gases, the PFC series is an excellent solution for automotive and heavy equipment applications where precision, exceptional reliability with anti-sulfuration characteristics is imperative.

Using the same manufacturing line as the PFC Military Series, these precision chips maintain the same superior environmental performance. Specially selected materials and processes ensure initial precision is maintained in the harshest surface mount soldering environment. Wrap-around terminations with leach-resistant nickel barriers ensure high integrity solder connections.

Electrical Data

Model	Power Rating (70°C)	Max Voltage Rating (≤ √P x R)	Temperature Range	ESD Sensitivity	Noise	Termination	Substrate
W0402	50mW	75V					
W0603	100mW	75V	-65°C to +150°C			100% matte tin (RoHS compliant) plated over	
W0805	250mW	100V		2KV to 4KV (HBM)	<-25dB		99.5% Alumina
W1206	333mW	200V				nickel barrier	

Environmental Data

Environmental Test	Test Method	Performance		
Environmental rest	rest metriod	Typical	Maximum	
Sulfuration Test (ASLF terminations only)	ASTM B-809 (Modified) 105°C Dry, 1000 Hours	. 0. 009/	.0.059/	
Sulfuration Test (ASEF terminations only)	EIA-977 Condition B, 105°C Dry, 750 Hours	±0.02%	±0.05%	
Thermal Shock	MIL-PRF-55342	±0.02%	±0.10%	
Low Temperature Operation	MIL-PRF-55342	±0.01%	±0.05%	
Short Time Overload	MIL-PRF-55342	±0.01%	±0.05%	
High Temperature Exposure	MIL-PRF-55342	±0.03%	±0.10%	
Effects of Solder	MIL-PRF-55342	±0.01%	±0.10%	
Moisture Resistance	MIL-PRF-55342	±0.03%	±0.10%	
Life	MIL-PRF-55342	±0.03%	±0.10%	

Precision Thin Film Chip Resistors

PFC Special Series



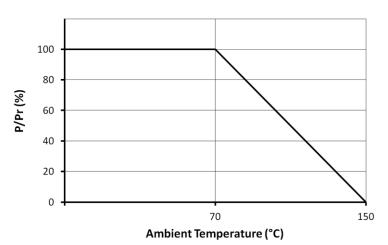
Manufacturing Capabilities Data

TCR ppm/°C						To	lerance %					
	W0402			W0603		W0805		W1206				
, pp, c	0.02	0.05	0.1-5	0.02	0.05	0.1-5	0.02	0.05	0.1-5	0.02	0.05	0.1-5
10	100Ω-16kΩ 100Ω-16kΩ ³		100Ω-16kΩ¹	100Ω-	-50kΩ	100Ω-50kΩ¹	100Ω-100kΩ 100Ω		100Ω-125kΩ³	100Ω-400kΩ		100Ω-400kΩ¹
15	50Ω-	-16kΩ	50Ω-16kΩ¹	50Ω-	50kΩ	50Ω-50kΩ¹	50Ω-	100kΩ	50Ω-125kΩ³	50Ω-400kΩ		50Ω-400kΩ¹
25	50Ω-16kΩ 10Ω-24ks	100 2410	10Ω-30kΩ²	500 50k0	100 7540	10Ω-100kΩ¹	- 50Ω-100kΩ	500 40010 400 40010	10Ω-267kΩ¹	F00 400k0	100 65060	$10Ω-1ΜΩ^1$
50, 100		1017-54817	7.5Ω-30kΩ²	2071-20K71	10Ω-75kΩ	5Ω-100kΩ¹		Ω-100kΩ 10Ω-180kΩ	5Ω-267kΩ¹	50Ω-400kΩ	10Ω-650kΩ	5Ω-1ΜΩ1

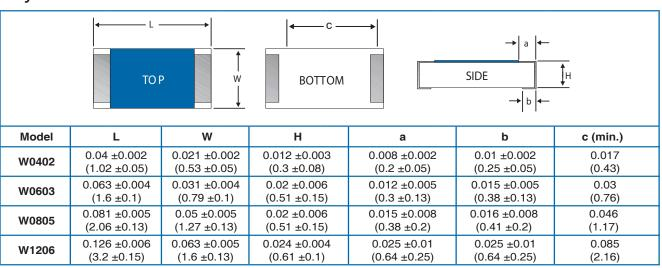
Notes

- 1. For Pb-free, unscreened PFC chips see separate PFC Commercial Series datasheet
- 2. For Pb-free, unscreened PFC chips at values ≥15R see separate PFC Commercial Series datasheet
- 3. For Pb-free, unscreened PFC chips at values ≤100K see separate PFC Commercial Series datasheet
- 4. The anti-sulfur (AS / ASLF) option is only available at values of 100R and higher.

Power Derating Curve



Physical Data



MIL Screened Precision Chip Resistors

IRC's PFC chip resistors are available with MIL screening. These chips are manufactured on the same production line as our Mil-qualified chip resistors and screened in accordance with MIL-PRF-55342. These chips are identified with IRC's ordering information and not with MIL marking.

See separate MIL-CHIP datasheet.

General Note

Precision Thin Film Chip Resistors

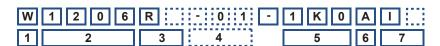
PFC Special Series



Ordering Procedure

This product has two valid part numbers:

European (Welwyn) Part Number: W1206R-01-1K0AI (1206, 100ppm/°C, 1 kilohm ±0.05%, Pb-free)



1	2	3	4	5	6	7	,
Type	Size	Option	TCR	Value	Tolerance	Termination	n & Packing
W=PFC	0402	R=Standard	-12 = ±10ppm/°C	E24 = 3/4 characters	$Q = \pm 0.02\%$	I ¹ = Pb-free, S	tandard pack
	0603	AS=Anti-sulfur	-11 = ±15ppm/°C	E96 = 3/4 characters	$A = \pm 0.05\%$	PB ² = SnPb finish	, Standard pack
	0805	(values ≥100R only)	Blank = ±25ppm/°C	R = ohms	$B = \pm 0.1\%$	All sizes	1000/reel
	1206		-02 = ±50ppm/°C	K = kilohms	$D = \pm 0.5\%$	Note 1 – Alternative of	code PLis also valid
,			-01 = ±100ppm/°C	M = megohms	F = ±1%	Note 2 – Alternative of	
					G = ±2%		
					J = ±5%		

USA (IRC) Commercial Part Number: PFC-W1206LF-01-1001-A (1206, 100ppm/°C, 1 kilohm ±0.05%, Pb-free)

PFC-	W 1 2 0 6	L F	- 0 1 -	1 0 0 1	- A
1	2	3	4	5	6

1	2	3	4	5	6		
Family	Model	Termination	TCR	Value	Tolerance	Pac	king
PFC	W0402	R ¹ = SnPb (60/40)	12 = ±10ppm/°C	3 digits + multiplier	$Q = \pm 0.02\%$	All sizes	1000/reel
	W0603	$LF^2 = Pb-free (100\%Sn)$	11 = ±15ppm/°C	R = ohms for	$A = \pm 0.05\%$		
	W0805	ASLF=Anti-sulfur & Pb-free	03 = ±25ppm/°C	values <100 ohms	$B = \pm 0.1\%$		
	W1206	(100%Sn) (values ≥100R only)	02 = ±50ppm/°C		$D = \pm 0.5\%$		
	Note 1 – Alt	ternative code PR is also valid	01 = ±100ppm/°C		F = ±1%		
		ternative code PLF is also valid			G = ±2%		
					$J = \pm 5\%$		

USA (IRC) Mil Screened Part Number*: PFC-W1206R-05-1001-B (1206, 100ppm/°C, 1 kilohm ±0.1%,)



1	2	3	4	5	6		
Family	Model	Termination	TCR	Value	Tolerance	Pac	king
PFC	W0402	R = SnPb (60/40)	16 = ±10ppm/°C	3 digits + multiplier	$B = \pm 0.1\%$	All sizes	1000/reel
	W0603		15 = ±15ppm/°C	R = ohms for	$D = \pm 0.5\%$		
	W0805		14 = ±20ppm/°C	values <100 ohms	F = ±1%		
	W1206		07 = ±25ppm/°C		G = ±2%		
			06 = ±50ppm/°C		$J = \pm 5\%$		
			05 = ±100ppm/°C				
			04 = ±300ppm/°C				

^{*} Please refer to the MIL-CHIP datasheet to order parts qualified to MIL-PRF-55342.